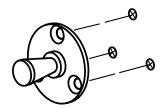




Mark Hole Locations

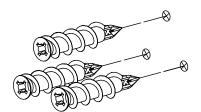
Using the mounting plate, mark the hole locations.





Install Screw Anchors

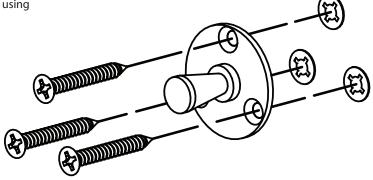
Use a screw driver to install three screw anchors into the wall





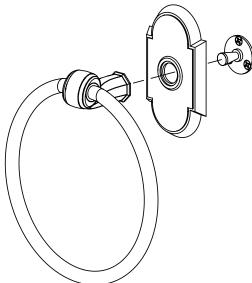
Install Mounting Plate

Secure mounting plate using screws provided





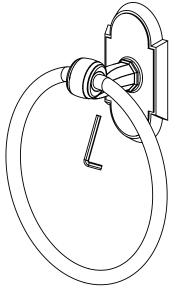
Install Trim Plate and Ring Post



Trim Plates vary depending on style



Tighten Set Screw



Tighten set screw at base of post with Allen Wrench provided.