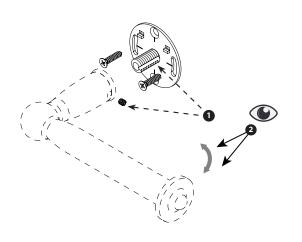
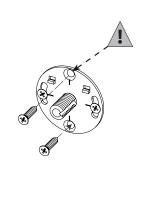


Installation Guide for Paper Holder - Bar Style

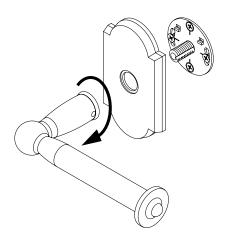
Install mounting plate & adjust for level

Rotate as needed before installing the second set of screws





3 Install trim plate



4 Tighten set screw

